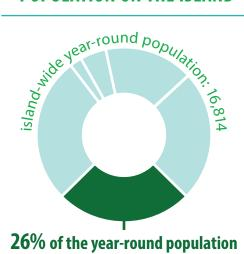


## WHO LIVES IN EDGARTOWN?

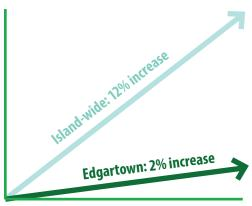
# EDGARTOWN HAS THE SECOND LARGEST YEAR-ROUND POPULATION ON THE ISLAND



of Martha's Vineyard (4,186 residents)

## EDGARTOWN'S POPULATION MAY INCREASE SLIGHTLY

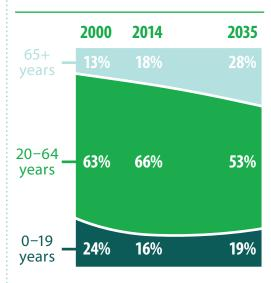




Edgartown's year-round population is expected to increase from 4,067 in 2010 to 4,164 in 2035.

Source: 2010 US Census and UMass Donahue Institute Population Projections

# A SHRINKING WORKING AGE POPULATION WITH GROWTH OF OLDER ADULTS BY 2035



Source: 2000 US Census, 2010-2014 ACS, and UMass Donahue Institute Population Projections

Despite modest projected overall year-round population growth, Edgartown's older adult population (age 65+) is expected to grow from about 18% of total year-round population in 2014 to about 28% in 2035.

Source: 2010-2014 ACS and UMass Donahue Institute Population Projections

# THE NUMBER OF ESTIMATED YEAR-ROUND HOUSEHOLDS IS DECREASING WHILE HOUSEHOLD SIZE IS GROWING

EDGARTOWN	2000	2014
Number of Households	1,582	1,397
Household Size	2.35	2.99

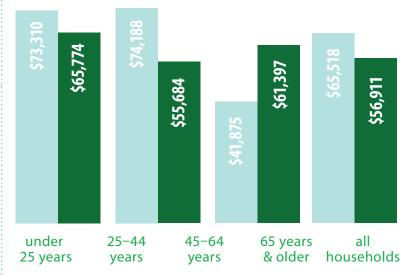
Source: 2000 US Census and 2010-2014 ACS

## OVERALL, MEDIAN INCOME OF YEAR-ROUND HOUSEHOLDS IS LOWER THAN COUNTY-WIDE

Year-round older-adult households tend to have higher incomes in Edgartown than county-wide.

Dukes County\* Edgartown

#### **MEDIAN HOUSEHOLD INCOMES:**



Source: 2010-2014 ACS

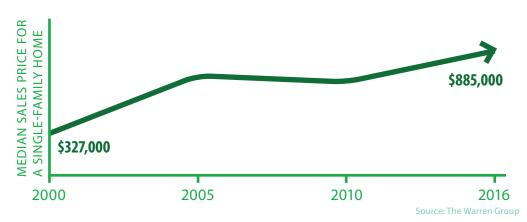




## **EDGARTOWN HOUSING** AND AFFORDABILITY

### IF YOU DON'T ALREADY OWN A HOME HERE, YOU PROBABLY CAN'T AFFORD ONE NOW

Sales prices have more than doubled since 2000, which is the most dramatic increase on the island.



income needed to afford the 2016 median sales price for single-family home\*

\$210,000

2014 Edgartown median household income\*\*

\$56.911

\*based on assumptions of 30-year fixed mortgage, August 18, 2016 interest rates, and Edgartown FY2016 residential tax rate (3.62). The median sales price for 2016 Jan-July was \$885,000. | \*\*estimated median household income isn't available yet for 2016 Source: 2010-2014 ACS, The Warren Group, and author's calculations using MA DHCD's affordability calculator

### Close to a third of all year-round households in Edgartown have low/moderate income.



More than half of these households spend more than 50% of their total gross income on housing.

Source: 2009-2013 ACS, CHAS data

FEWER THAN 1 IN 3 HOMES **IS YEAR-ROUND** 

## 31% **YEAR-ROUND HOUSING**

Island-Wide, the housing is 38% year-round.

Source: 2010-2014 ACS

### EDGARTOWN HAS MORE DIVERSE YEAR-ROUND HOUSING THAN OTHER ISLAND TOWNS

76% owner-occupied

24% renter-occupied

These figures do not include seasonal rentals. Island-wide the housing is 22% renter-occupied. State-wide it is 38%.

92% single-family housing

8% other (townhouses, two-family, and multi-family)

Island-wide, the housing stock is 91% single-family housing.

Source: 2010-2014 ACS



